3D printing & Why Teach It In Your Classroom

Jesus Huerta

Kennedy Gardens, 6th grade Calexico Unified School District Twitter: @jesush1979 Blog: mrhuertasclass.weebly.com

0

Why teach 3D printing?

- Instant Engagement
- Expand lessons
- Teach soft skills organically
- Lead students towards entrepreneurship
- Small machine with a huge scope!

Instant Engagement

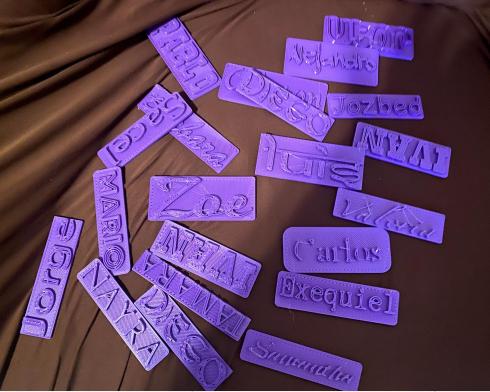


6

Instant Engagement



Instant Engagement











Expand Lessons












Teach Soft Skills Organically

TIE P



Teach Soft Skills Organically





Teach Soft Skills Organically



Entrepreneurship for students!





Entrepreneurship for students!






Entrepreneurship for students!




Small Machine, Big Scope





Small Machine, Big Scope





How will you feel as a teacher?

How will you feel as a teacher?



Let's look at two cool lessons to get you started!





E.






First we will look at creating custom coins!

First let's find a cool silhouette!

SVGcreator

Now let's convert it!






Now let's jump into Tinkercad!




Follow along with me but don't worry, I've included a link to a video tutorial!



Now let's look at custom planters!



This is a great way to introduce remixing to students



Remixing is taking an already existing design, changing it and even going as far as giving it a function!



Follow along with me and if you need help again in the future, there's a link here to a tutorial!

Awesome job! But how do we print? Where do we start?



Let's look at an awesome, easy to use printer!

Let's look at an awesome, easy to use printer!







Let's look at an awesome, easy to use printer!





Let's look at an awesome, easy to use printer!



C



